

nmma.org

ECONOMIC SIGNIFICANCE OF RECREATIONAL BOATING IN

NORTH CAROLINA



TOTAL ANNUAL **ECONOMIC IMPACT**

\$317.0 MILLION

CONGRESSIONAL DISTRICT 8

Number of Recreational Boats*

32,021

Recreational Boating Industry Businesses

Total Jobs

2,490

Annual Recreational Boating-Related Spending

\$134.8 MILLION

RECREATIONAL BOATS IN NC-8

TOTAL BOATS*	> 32,021
REGISTERED BOATS	32,021
Power boats	26,678
PWCs	4,983
Sailboats	225
Other Boats	135
HOUSEHOLDS PER BOAT	8.6

POWER BOATS 83%







74

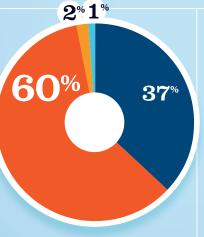


* Total boats are registered boats as reported by states to the USCG.

RECREATIONAL BOATING **CREATES JOBS IN NC-8**

OTAL BOATING JOBS	138
Boat Building	1
Motor / Engine Mfgr.	-
Accessory / Supplies Mfgr.	3
Dealers / Wholesalers	83
Boat Services	51





BOAT BUILDING

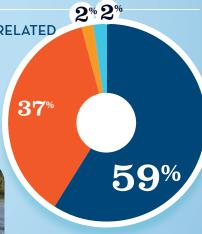
DLRS/WHOLESALERS BOAT SERVICES MOTOR/ENG. MFGR. †

ACC./SUPPLIES MFGR.

RECREATIONAL BOATING-RELATED **BUSINESSES IN NC-8 TOTAL BUSINESSES** 41 **Boat Building** Motor / Engine Mfgr. Accessory / Supplies Mfgr. Dealers / Wholesalers 15



Boat Services



BOAT BUILDING

DLRS/WHOLESALERS

MOTOR/ENG. MFGR. †

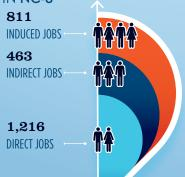
BOAT SERVICES

ACC./SUPPLIES MFGR.

ESTIMATED JOBS IMPACT OF RECREATIONAL BOATING-RELATED SPENDING IN NC-8

EST. TOTAL JOBS	2,490
EST. TOTAL LABOR INCOME	\$103.1
Est. Direct Income	\$41.7
Est. Indirect Income	\$25.9
Est. Induced Income	\$35.5





RECREATIONAL BOATING **INDUSTRY SALES IN NC-8**

Boat Building	\$0.3
Motor / Engine Mfgr.	\$0.0
Accessory / Supplies Mfgr. TOTAL MFGR. SALES	\$0.8 \$1.1
Dealers / Wholesalers	\$39.1
Boat Services	\$11.3
TOTAL RETAIL & SERVICES SALES	> \$50.4

BOAT BUILDING

DLRS/WHOLESALERS BOAT SERVICES

MOTOR/ENG. MFGR. ACC./SUPPLIES MFGR.

